ww.osbornewood.com

Can't find what you are looking for?

Give us a call at 800.849.8876

Free Quote
Fast Turnaround
Osborne Quality

Get Connected!

https://twitter.com/OsborneWood

f http://www.facebook.com/OsborneWood

BLOG: http://videos.osbornewood.com



Scan code to visit our Homepage

LED Brackets



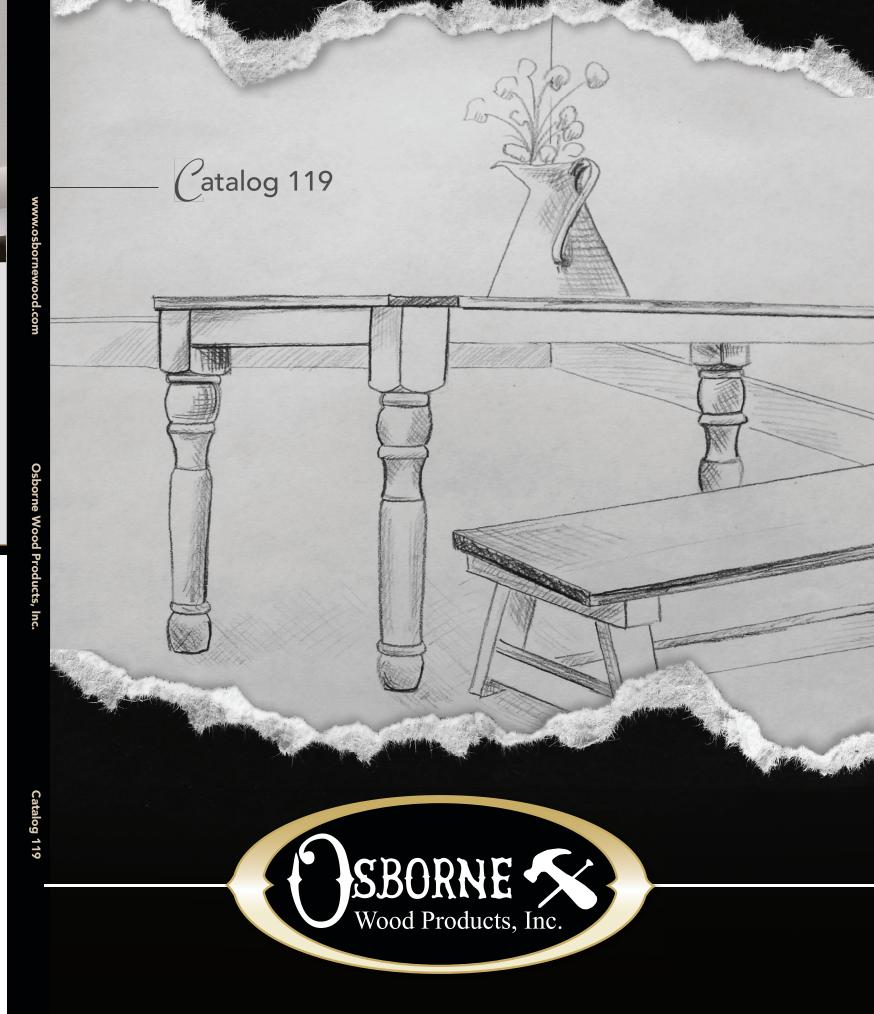
Hairpin Legs



800.849.8876 Phone 888.777.4304 Fax

4618 GA Highway 123 Toccoa, GA 30577 PRST STD U.S. Postage PAID Toccoa, GA Permit No. 340

Return Service Requested





We are committed to developing, implementing, and maintaining innovative efforts to sustain and improve our quality of life, our community, and our planet, recognizing that these areas are interconnected.

Sustaining Our Quality of Life:

Osborne Wood Products, Inc. seeks to sustain the quality of life of our employees. In addition to full medical benefits, employees enjoy an array of preventative health care. From a work-sponsored wellness program to a full work-out facility, employees of Osborne Wood Products, Inc. are encouraged to take care of their bodies before sickness occurs. Our gym facility includes a full basketball court, racquetball court, weight room, and an aerobics room. Such benefits inspire the employees, allowing them to contribute to an uplifting workplace atmosphere.

Sustaining Our Community:

Osborne Wood Products strives to be a sustaining force in the surrounding community. One way that we accomplish this is through participation in a local mentoring program. One day a week, several Osborne Wood Products employees take their lunch hour to spend time with a student from the elementary, middle, or high school. Seeing the need for a lasting impact in the lives of local students, we contribute through mentoring, but also through supporting local organizations such as the Stephens Education and Literacy Foundation and CASA (a nonprofit group which supports court appointed volunteer advocacy for abused and neglected children).

Sustaining Our Planet:

And last, although certainly not least, we here at Osborne Wood Products, Inc. make the effort to sustain our planet. In our recent building addition, we did research to determine the best eco-friendly ways to expand our offices and warehouse. We used sheet rock, paints, timber, and carpeting that were low (or no, in some cases) Volatile Organic Compounds (V.O.C.). We used blown in cellulose insulation, which was made from recycled materials, for fiberglass free insulation. Also, the carpeting and the sound proofing fabric used in some office space were made from recycled materials, as well. All of these things contribute not just to general eco-friendliness, but also to the health and welfare of Osborne employees. Even further still, in some of our carved items we offer Rubberwood (also known as Parawood), an eco-friendly wood species. We are also looking into what other green wood types we can add to our already expansive repertoire.

Sustainability is a concept that we take seriously; not a trend, but a way of life. We seek to promote sustainability – of quality of life, of community, and of the planet – in all that we do!

TABLE OF CONTENTS

WOOD TYPES	4
KITCHEN ISLAND LEGS	5
TALL KITCHEN ISLAND LEGS	15
ARCHITECTURAL COLUMNS & DECORATIVE PILASTERS	17
KITCHEN ISLAND HEIGHT CORBELS	19
CORBELS	21
CABINET PANELS	32
CARVED ONLAYS	33
CROWN MOLDINGS	36
LIGHT RAIL MOLDINGS	36
CARVED MOLDINGS	38
CABINET MOLDINGS	39
COMPLETE TABLE KITS	42
PEDESTAL KITS	44

TABLE APRONS AND SLIDES	46
CHAIR KITS	47
DINING TABLE LEGS	48
COFFEE & END TABLE LEGS	50
FINIALS, PULLS, & KNOBS	53
CARVED VANITY LEGS	54
QUEEN ANNE FEET	56
SOFA LEGS	56
SQUARE FEET	57
METAL FEET	57
ROUND FEET	58
OGEE FEET	60
MISSION STYLE FEET	60

Letter from the President

Dear Customer.

I would like to thank you for allowing us to partner with you in creating fine furniture and kitchen cabinetry.

We are proud of our values, which put you first in every area of our operations. You can and should expect to experience our commitment to quality, excellence, and courtesy. We strive as a business to operate under the lordship of Jesus Christ. If you need us to go the "extra mile," we dedicate ourselves to doing so cheerfully and willingly. Excellence in quality and service is our commitment to you, regardless of the size of your order. Please hold us accountable to this standard. We look at each order you place as an investment in our relationship, which may last over 30 years. Osborne Wood Products, Inc. is committed to supplying you with the parts necessary to advance your business strategies in this most demanding market.

We would also like to thank you for your continued feedback; which allows us to continue to solve today's problems, and invent tomorrow's solutions.

Thank you for taking the time to inquire about Osborne Wood Products, Inc. We truly look forward to serving you. Sincerely,

Leon A. Osborne, President Osborne Wood Products, Inc.



Satisfaction Guarantee

We promise that our product will perform to your expectations, and we stand behind that promise with a money-back guarantee. If you are unhappy for any reason, send your order back within 30 days in its original condition and packaging. After receipt of the return we will refund the purchase price of the product. Also, should a problem occur due to system or clerical error, in addition to the above, we will cover any regular shipping costs incurred.


Create your custom part today!

Can't find what you need in our catalog?

We also create custom products.

Request your quote today.

24 hour turn-around on quote



Pew & Noteworthy



Mew & Noteworthy
Osborne Wood Product

Osborne Wood Products is proud to introduce new and exciting product lines and categories to better meet your component needs. Introducing our new contemporary products such as Mood Lit Corbels, LED Brackets, Hairpin Legs, Equalizer Table Slides and much more, Osborne flawlessly combines wood and metal elements of design. Wow your friends and family with your sense of style! Metal options delightfully complement the tradtional wood components you know and love. From eclectic to contemporary to industrial, Osborne now offers more options than ever to create the home of your dreams!








WOOD TYPES

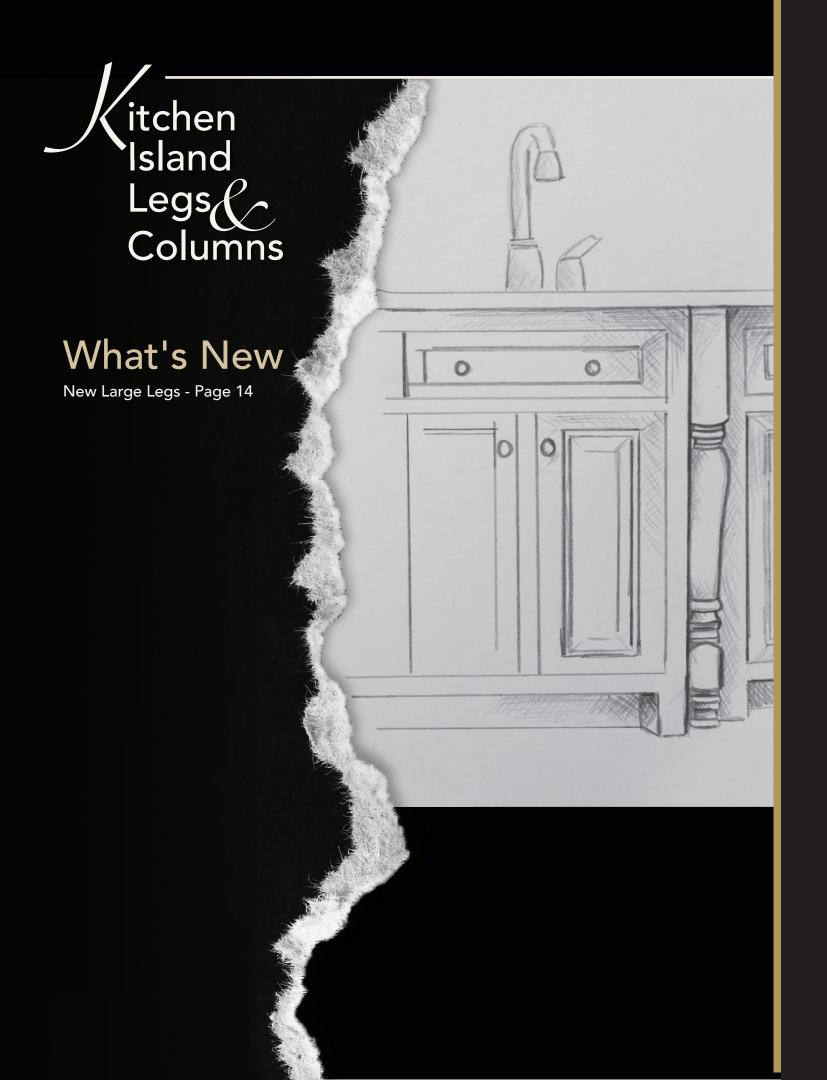


Heart Pine & Black Walnut
Mahogany Spanish Cedar
Red Oak
Rubberwood Hard Maple
Spanish Cedar
Hard Maple
Douglas Fir
Knotty Alder Cherry
Pine Soft Maple
Beech
Spanish Cedar
Cherry
Page Page
Lyptus E Soft Maple
Beech


NEW STOCK CHOICES



4

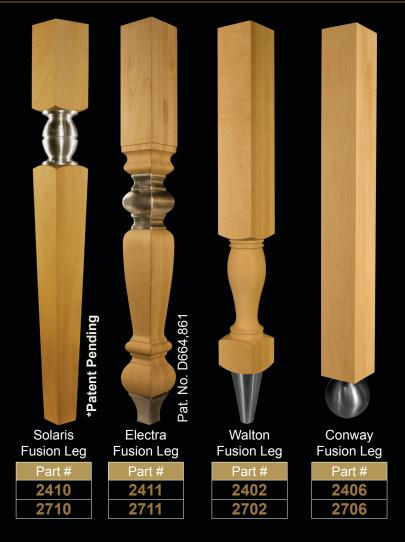







Jusion Legs

Wood and Metal Accents for your cabinetry and furniture.



Metal Components are available in 5 finishes:





Quality Construction - Easy to disassemble and finish

Fusion Legs are offered in $34\frac{1}{2}$ and $35\frac{1}{2}$ heights.



(see page 22 for more)





For more Metal Feet, see page 57

Reeded Island Leg

	Н	H W	Squa	Square Height	
		VV	Тор	Bottom	#
	34½	3	5½	5½	1446
TOTAL		3½	5¾	53/8	1456
		4	5¾	5¾	1466
		5	51/8	51/8	1476
		6	5	5	1499
	35½	3	6½	5½	1746
		3½	6¾	5¾	1756
		4	6¾	53/8	1766
		5	61/8	51/8	1776
		6	6	5	1799
	40½	3½	53/8	53/8	1556
		4	53/8	53%	1566
		5	51/8	51/8	1576

Islander Island Leg

	Н	W	Squai	re Height	Part
11-11	''	VV	Тор	Bottom	#
	34½	3	5¾	7	1440
		3½	5 5⁄8	7	1450
		4	57/8	63/4	1451
		5	5½	6%	1452
		6	53/8	63/4	1494
	35½	3	63/4	7	1740
		3½	65/8	7	1750
1/2		4	6%	63/4	1751
		5	6½	6%	1752
		6	63/8	63/4	1794
	40½	3½	83/8	6%	1550
		4	81/4	6%	1551
		5	8	6%	1552

Concord Island Leg

	Н	W	Squai	re Height	Part
		VV	Тор	Bottom	#
	34½	3	93/4	45/8	1470
ANN 1		31/2	95/8	41/2	1471
		4	95/8	43/8	1472
A		5	91/4	41/8	1473
		6	93/8	3%	1489
	35½	3	10¾	45/8	1770
		3½	10%	41/2	1771
		4	10%	43/8	1772
		5	101/4	41/8	1773
		6	10¾	3%	1789
Val	40½	3½	95/8	41/2	1571
		4	95/8	43/8	1572
		5	9½	41/8	1573

Wilmington Island Leg

TOTAL VIEW	Н	W	Square Height	Part
	''	VV	Тор	#
MANA	34½	3½	10	1408
		4	97⁄8	1443
		5	81⁄4	1409
		6	8	1481
	35½	3½	11	1708
		4	107⁄8	1743
		5	91⁄4	1709
107		6	9	1781
	40½	3½	9½	1508
		4	93/8	1543
		5	91/4	1509

Customer Service: 800.849.8876

Grand Island Leg

N. S. C.	Н	ı W	Square Height	re Height	Part
	''	VV	Тор	Bottom	#
N/1/1/1	34½	3½	121⁄4	5½	1428
		4	121/4	5¾	1455
		5	121/8	51/4	1437
172 May 1		6	12	5	1479
(as a	35½	3½	131⁄4	5½	1728
		4	131⁄4	5¾	1755
		5	131/8	51/4	1737
		6	13	5	1779
	40½	4	121⁄4	5¾	1555
A STORY		5	121/8	51/4	1537

Sapelo Island Leg


	н	W	Squai	re Height	Part
		VV	Тор	Bottom	#
	34½	3	7	21/8	1404
		31/2	67/8	25/8	1461
		4	6%	21/2	1413
		5	63/4	21/4	1414
		6	63/4	2	1415
	35½	3	8	27/8	1704
		31/2	77/8	25/8	1761
		4	77/8	21/2	1713
		5	73/4	21/4	1714
The state of the s		6	73/4	2	1715
	40½	3½	9½	25/8	1561
		4	9	2½	1513
		5	83/4	21/4	1514

Fluted Islander Leg

i lated Islander Leg					
	Н	W	Squai	re Height	ht Part
		V V	Тор	Bottom	#
J. Hollie	34½	3	53/4	7	1460
		31/2	55/8	7	1454
		4	57/8	63/4	1464
		5	5½	67⁄8	1465
		6	53/8	63/4	1469
	35½	3	63/4	7	1760
		3½	65⁄8	7	1754
1000		4	6%	63/4	1764
		5	6½	6%	1765
		6	63/8	63/4	1769
	40½	3½	83/8	6%	1554
SSENIOR PE		4	81/4	67/8	1564
		5	8	67/8	1565


Rope Island Leg

	Н	W	Squai	re Height	Part
	''	VV	Тор	Bottom	#
	34½	3½	53/8	5¾	1483
		4	5¾	53%	1423
		5	51/8	51/8	1429
		6	5	5	1477
	35½	3½	6¾	53%	1783
		4	6¾	53%	1723
		5	61/8	51/8	1729
		6	6	5	1777
/Ach	40½	3½	5¾	5¾	1583
		4	5¾	53%	1523
		5	51/8	51/8	1529











 Peterson
 Belleville

 Height
 Part #

 34½
 2420

 35½
 2720

 35½
 2723

Height Part #
34½ 2425
35½ 2725

Height Part #


34½ 1411

35½ 1711

Height Part #

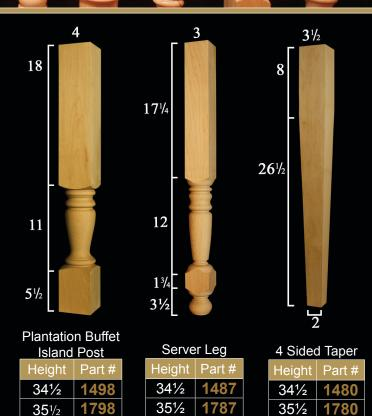
34½ 1448

35½ 1748




Don't see what you need? Request a custom quote at www.osbornewood.com



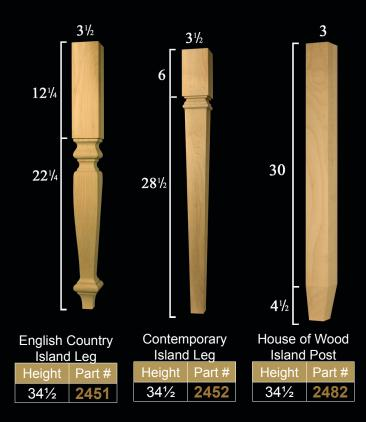







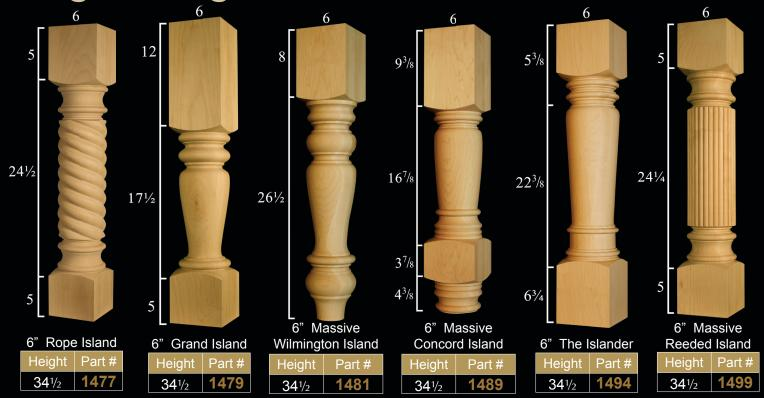
Don't see what you need? Request a custom quote at www.osbornewood.com










Large Turnings - 6"







Tall Kitchen Island Legs



Tall Kitchen Island Legs



Custom Island Post

Can't find what you're looking for? Osborne offers custom design services to create the perfect kitchen island post! Whether you are modifying a current design, or creating your own, our in house drafting team will work with you to create a design to your specifications. Many of our in house customs offer a lightning fast lead time of 3-5 business days! Enjoy a design that displays your unique style. Ask about our custom options today by calling Customer Service at 1-800-849-8876.





rchitectural Columns and Pilasters



 $34\frac{1}{2} \times 5$

rchitectural Columns and Pilasters



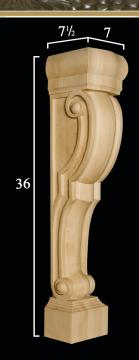
18

itchen Island Corbels



New Orleans Island Corbel 36 x 6½ x 8

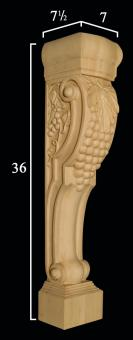
Edge Detail	Part #
Plain	1403
Beaded	14031



1405 Roman Classic Island Corbel 36 x 7 x 7½



1406
Roman Corbel with Acanthus Leaves
36 x 7 x 7½



1407 Roman Corbel with Grapes 36 x 7 x 7½



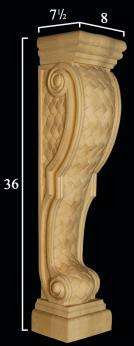
1425
Classic Island Corbel
36 x 8 x 7½



1426
Island Corbel with Acanthus Leaves
36 x 8 x 7½



1431 Lion Island Corbel 36 x 10 x 7



1436
Island Corbel with
Basket Weave
36 x 8 x 7½




1505 Extended Roman Island Height Corbel 41 x 7 x 7½



1506
Extended Roman Island
Height Corbel with
Acanthus Leaves
41 x 7 x 7½



PHOTOGRAPHY COURTESY: Campbell Contracting - Jeff Campbell



What's New

Lighted Corbels and Brackets- Page 31

NEW STAINLESS STEEL BRACKETS





8928 Metal Corbel 13% x 1½ x 91/8



8910 **Elevated Countertop** Support 5 x 2 x 8



8908 8 x 8 x 2



8909 Simple Steel Bracket Elevated Bar Bracket 21 x 14 x 2



8911 Contemporary Steel Bracket 10 x 10 x 2



8800BR Classic Corbel 11½ x 3 x 7½



8903 **Contemporary Cross** Bracket 10 x 2 x 10



8904 Contemporary Estate Bracket 10 x 2 x 10



8905 Legacy Countertop Bracket 11 x 2 x 11



8906 **Neoteric Countertop** Bracket 10 x 2 x 10



Classic Corbel	Part #	Dimensions
Milan (shown)	8010	10 x 4½ x 5½
Carpi	8000	6 x 3 x 2¾
Venice	8005	9 x 3 x 3½
Athens Bar	8020	12¼ x 3½ x 8
Verona	8080	12½ x 5½ x 8
Barcelona	8050	10½ x 4½ x 3
Adriatic	8160	11 x 6 x 22



8453 Shallowford Classic Corbel 26½ x 7½ x 4¾



8220Ancona Classic Corbel
26½ x 7½ x 7¾



8100 Classic Modified Bar Corbel 13½ x 3½ x 8

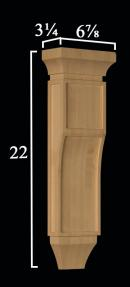


8160 Adriatic Classic Corbel 11 x 6 x 22

Mission Corbels



Mission Corbel	Part #	Dimensions
Milan (shown)	8013	10 x 4½ x 5½
Carpi	8008	6 x 3 x 2 ³ / ₄
Athens	8023	12¼ x 3½ x 8
Verona	8083	12½ x 5½ x 8
Adriatic	8163	11 x 6 x 22



8066 Narrow Mission Bar Corbel 22 x 6% x 31/4



8053
Barcelona Mission Corbel
10½ x 4½ x 3



8223
Ancona Mission Corbel
26½ x 7 x 7¾



8700Narrow Mission Corbel
14 x 3 x 6½



8163 Adriatic Mission Corbel 11 x 6 x 22

canthus Leaf Corbels



Acanthus Leaf Corbel	Part #	Dimensions
Milan (shown)	8030	10 x 4½ x 5½
Carpi	8002	$6 \times 3 \times 2^{3/4}$
Venice	8015	9 x 3 x 3½
Barcelona	8055	10½ x 4½ x 3
Athens	8025	12¼ x 3½ x 8
Verona	8085	12½ x 5½ x 8



Hamilton Coastal 14 x 8 x 7



8780
Narrow Acanthus
29 x 85/8 x 43/8



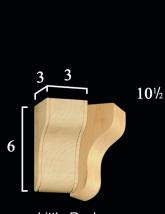
Ancona Corbel with Acanthus Leaves $26\frac{1}{2} \times 7\frac{1}{2} \times 7\frac{3}{4}$



8105Modified Bar Corbel with Acanthus Leaves $13\frac{1}{2} \times 3\frac{1}{2} \times 8$

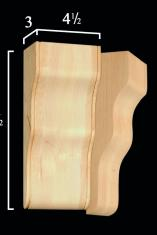
ontemporary Corbels





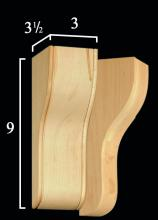
Little Rock Contemporary Corbel 6 x 3 x 3

Edge Detail	Part #
Plain	8004
Beaded	80041



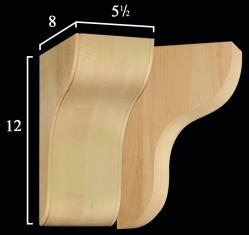
Chicago Contemporary Corbel 10½ x 4½ x 3

Edge Detail	Part #
Plain	8059
Beaded	80591



San Francisco Contemporary Corbel 9 x 3 x 3½

Edge Detail	Part #
Plain	8019
Beaded	80191



New York Contemporary Corbel 12 x 5½ x 8

Edge Detail	Part #
Plain	8088
Beaded	80881

Pasket Weave Corbels



Basket Weave Corbel	Part #	Dimensions
Milan (shown)	8174	10 x 4½ x 5½
Carpi	8006	6 x 3 x 3
Venice	8016	9 x 3 x 3½
Athens Bar	8026	12¼ x 3½ x 8
Verona	8086	12½ x 5½ x 8¼
Barcelona	8056	10½ x 4½ x 3
Adriatic	8166	11 x 6 x 22



8166 Adriatic Basket Weave Corbel 11 x 6 x 22







8106 Modified Bar Corbel with Basketweave 13½ x 3½ x 8

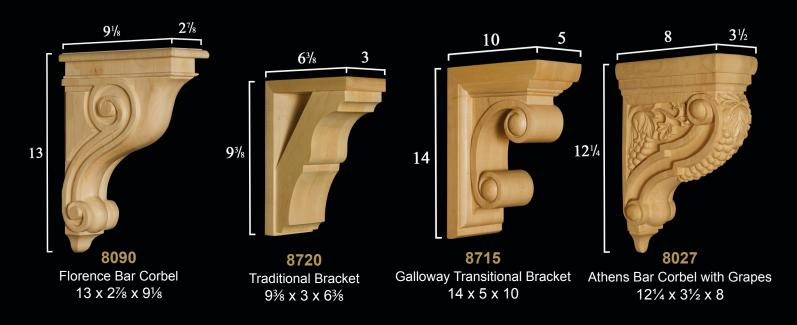


8226 Ancona Corbel with Basket Weave 26½ x 7½ x 7¾

rtistic Design Corbels



tistic Design Corbels



Browse More Corbel Options from our New BENDIX By Osborne Collection at www.osbornewood.com/bendix-carved-corbels

The Blacksmith Collection

Enjoy the timeless elegance of the fusion of wood and metal. What better way to accent your unique style then by flawlessly combining 100% natural wood with real metal inserts?! Incorporate American handcrafted metal into your kitchen design. With the Osborne Blacksmith Collection, choose from elegant, yet contemporary insert designs to combine with the popular Osborne Mission style collection.



808334 Verona Dayton Corbel Athens Halley Corbel 121/2 x 51/2 x 8



802314 121/4 x 31/2 x 8



808312 Verona Dayton Corbel 12½ x 5½ x 8

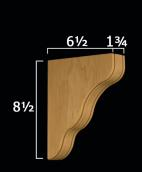


Verona Parker Corbel $12\frac{1}{2} \times 5\frac{1}{2} \times 8$

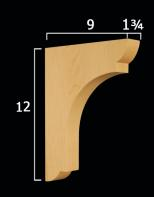


800814 Carpi Halley Corbel $6 \times 3 \times 2^{3/4}$

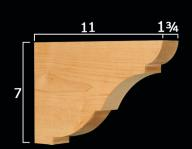
raditional Corbels and Brackets



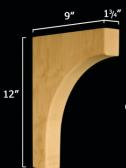
8736Beaded Traditional Bracket 8½ x 1¾ x 6½



8737Arts and Crafts Bracket 12 x 1³/₄ x 9




8738
Arts and Crafts Bracket
7 x 1¾ x 11



Traditional Bracket 12 x 13/4 x 9

,	
Edge Detail	Part #
Plain	8721
Beaded	87211



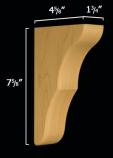
Traditional Bracket 6 x 1¾ x 6

Edge Detail	Part #
Plain	8722
Beaded	87221



Traditional Bracket 7% x 1¾ x 4%

Edge Detail	Part #
Plain	8725
Beaded	87251

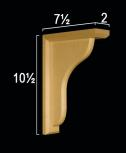


Traditional Bracket 7% x 1¾ x 45%

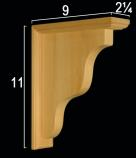
Edge Detail	Part #
Plain	8726
Beaded	87261



8728
Traditional Bracket
12 x 3 x 6½



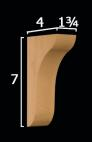
8729Traditional Bracket 10½ x 2 x 7½



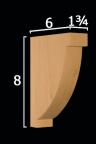
8730Traditional Bracket 11 x 2½ x 9



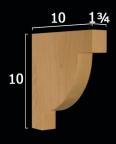
8731
Traditional Bracket 10% x 7½ x 3



8732 Lancaster Shaker Bracket 7 x 1³/₄ x 4



8733 Lancaster Shaker Bracket 8 x 1³/₄ x 6



8734 Lancaster Shaker Bracket 10 x 1³/₄ x 10

ighted Corbels & Brackets

Lighted Brackets



8930
Alexander Lighted Bracket
10 x 1 x 10



8931
Williams Lighted Bracket 8 x 2 x 8



8932 Ellis Lighted Bracket 8½ x 2½ x 4½

Mood Lit Corbels



218013 LED Mood Lit Milan Mission Corbel 10 x 4½ x 5½



218023 LED Mood Lit Athens Mission Corbel 10 x 4½ x 5½



218023 LED Mood Lit Verona Mission Corbel 121/4 x 31/2 x 8



218023 LED Mood Lit Narrow Mission Corbel 14 x 3 x 6½



218023 LED Mood Lit Ancona Mission Corbel 26½ x 7 x 7¾

Add an accessory kit to bring your LED Mood Lit corbels to life! Simply choose from our kit options, or create your own custom package. Kits include: Power Supply, Dimmer Switch, & Extension Cable. Osborne also offers additional sizes of extension cables, single dimmers, and splitters to meet your installation needs.







Cabinet Panels

Add exquisite detail to kitchen cabinetry and doors with hand carved panels from Osborne Wood Products. Cabinetry panels are a great way to add detail without overstating your design. Perfect for cabinet doors, delicate carvings emphasize light and shadow for a great visual effect.



73001Basketweave Panel 28 x 16 x %



73002 Open Scroll Panel 28 x 16 x %



73003Eclipse Oval Panel 28 x 16 x 5/8



73004
Classic Swirl Panel
28 x 16 x 5/8



7260 Corinthian Half Capital 8 x 8 x 13/4



7255 Corinthian Half Capital Corinthian Half Capital $6 \times 6 \times 1\frac{1}{2}$



7250 43/4 x 43/4 x 11/4



7550

Grape Square

 $6 \times 6 \times \frac{1}{2}$

7120 Vanity Appliqué 28 x 23/8 x 11/8



7635 5" Square Acanthus Onlay $5 \times 5 \times \frac{1}{2}$



7665 5" Square Mission Onlay $5 \times 5 \times \frac{1}{2}$



7661 5" Square Basket Weave Onlay 5 x 5 x ½



7650 3" Square Basket Weave Onlay $3 \times 3 \times \frac{1}{2}$

Discover More Onlay Options at BENDIX By Osborne at www.osbornewood.com/bendix-carved-onlays



7150 Rosette Appliqué 2½ x 2½ x 5/16



7615 Basket Appliqué 9% x 11 x 1



7625 Large Fleur de-lys $8\frac{1}{2} \times 7 \times \frac{1}{2}$



7620 Small Fleur de-lys $5 \times 4 \times \frac{1}{2}$



7610 Urn Appliqué 5¾ x 11 x 1



7630 4" Classic Rosette Onlay $3 \times 4 \times \frac{1}{2}$



7631 8" Classic Rosette Onlay 6 x 8 x 5%









7300 Classic Small Appliqué 16 x 4 x 3/8

7301 Rose Small Appliqué 16 x 4 x 3/8

7302 Grape Small Appliqué 16 x 4 x 1/8

7313 Swirl Medium Appliqué 24 x 5½ x 1



7311 Rose Medium Appliqué 24 x 6 x 1



7312 Grape Medium Appliqué 24 x 6 x 1



7310 Classic Medium Appliqué 24 x 6 x 1



7322 Grape Large Appliqué 36 x 7% x 3/4



7321 Rose Large Appliqué 36 x 7% x 3/4



Swirl Large Appliqué 36 x 81/4 x 1



7320 Classic Large Appliqué 36 x 7% x 3/4



111/4 x 81/2 x 3/4



7512 Large Grape Cluster Left Large Grape Cluster Right 111/4 x 81/2 x 3/4




7600 Ribbon Appliqué Left 61/4 x 41/4 x 1/2



7601 Ribbon Appliqué Right 61/4 x 41/4 x 1/2



7605 Corner Appliqué 5¾ x 10½ x ¾



Crown Molding Output Output



() <u>ight Rail Molding</u>

745201

Lightrail Molding 96 x 1/8 x 11/8

745202

Lightrail Molding 96 x 11/4 x 11/2

745203

Lightrail Molding 96 x 11/8 x 11/2

745204

Lightrail Molding 96 x 1 x 11/4

745205

Lightrail Molding 96 x 21/4 x 11/2

















FORMINION		
74604.96	74602.96	74603.96
Egg and Dart Insert Molding	Dentil Insert Molding	Rope Insert Molding
96 x ½	96 x ½	96 x ½

Carved Molding



Classic Molding - Small 96 x 1¾ x ¾



Grape Molding - Small 96 x 1¾ x ¾



Classic Molding 96 x 3½ x 5%



Grape Molding 96 x 3½ x %



Grape Vine Molding 96 x 4½ x ¾



Acanthus Leaf Molding - Small 96 x 1¾ x ¾



Basket Weave Molding - Small 96 x 1¾ x ¾



Acanthus Leaf Molding 96 x 3½ x 5%

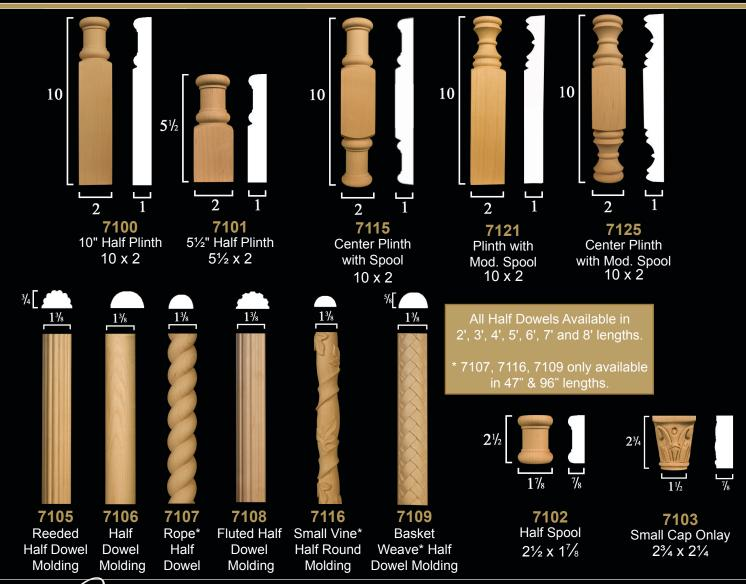


Basket Weave Molding 96 x 3½ x 5%

FOR ALL
PRODUCT PRICING VISIT
WWW.OSBORNEWOOD.COM

See More Molding Options at BENDIX By Osborne at www.osbornewood.com/bendix-molding

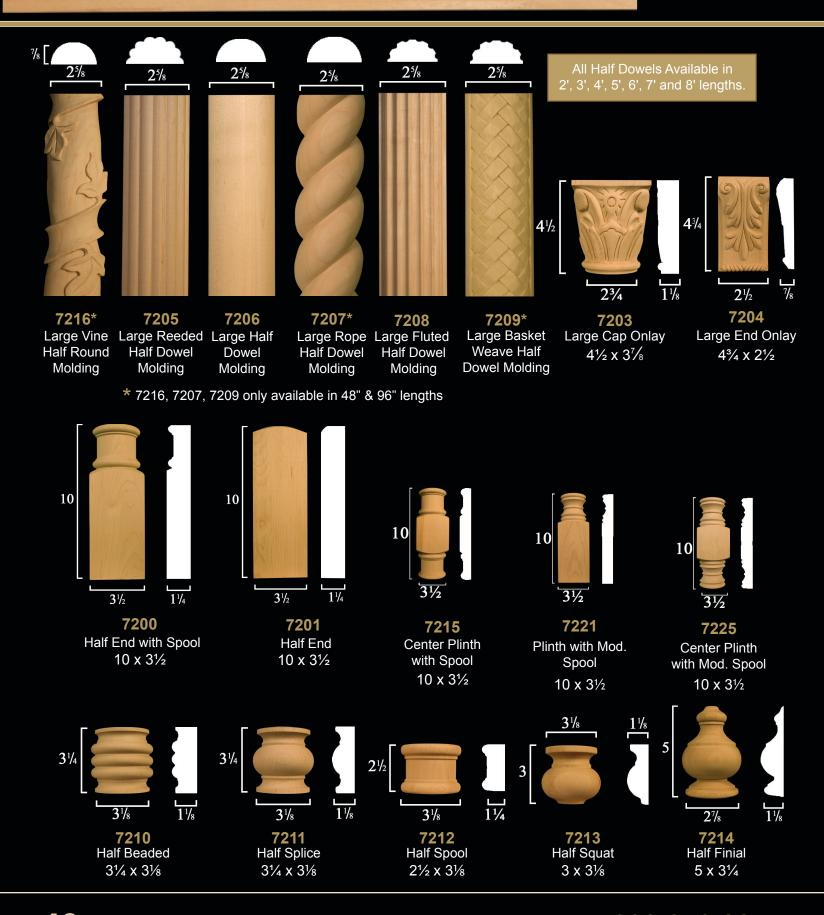
2"Cabinet Moldings



lipped Corner Moldings



$3^{1/2}$ Cabinet Moldings





What's New

Trestle Table Bases - Page 45

Jable Kits

Full Table Kits

Osborne Full Table Kits are unfinished (sanded to 150 grit), 100% wood of the highest quality. Seven wood types are available to choose from, giving you the ability to match current furniture in any room. Tables come ready for assembly and finishing in a wide variety of sizes and styles. Custom Kits are available too!

Full Table Kits come right to your door with everything you will need for assembling your table. Kits include: 4 table legs (with hardware installed and ready to accept mortise and tenon joints of the apron pieces), 4 apron pieces (including pre-drilled pocket holes for easy assembly), a beautiful wood table top, and all hardware needed to attach the apron, legs, and top.



42

Customer Service: 800.849.8876



Coming Soon! LEAF TABLE KITS!

Table tops are available in various paint and stain-grade wood types. Butcher block table tops have also been added to the table top line to give new and exciting options for construction. Osborne table tops are carefully crafted by skilled woodworkers; they are sanded to 150 grit and are ready to be installed and finished.



Introducing: EQUALIZER SLIDES FOR FOUR-LEGGED TABLES!

Osborne Wood Products is proud to announce the addition of equalizer slides for four-legged tables. Featuring the rack and pinion mechanism of the traditional equalizer, these new slides will also include a unique chamber to best support your four-legged table design. Create the table of your dreams by selecting one of our high quality wood slides for your next project! Find Our Full Table Slide Line Online at www.osbornewood.com/table-slides

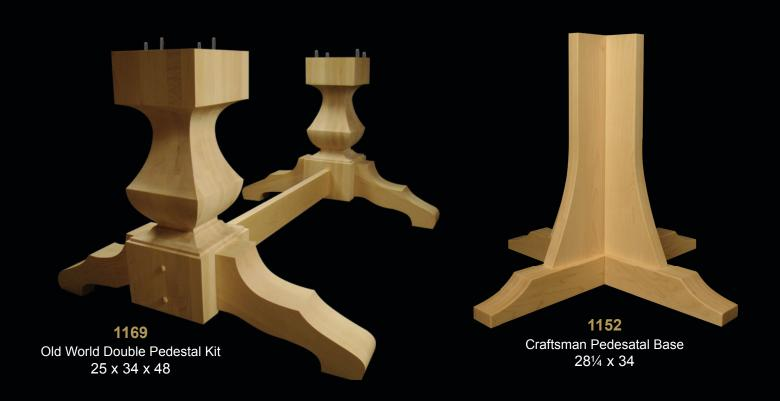


Dedestal & Trestle Kits

Creating your own table is easy with our new Pedestal and Trestle Kits. Many Pedestals are 25" in Height and come Pre-Drilled with Hardware Installed. Simply assemble, finish and enjoy!



Dedestal & Trestle Kits





Jable Aprons

Affordably Custom Made to order Table Apron Kits.

Call us today or create yours at www.osbornewood.com



\int_{a} ble Slides

Hardware



Table Top Alignment Pins (set of 10)



Table Top Alignment Locks

Equalizer Slides (Pedestal Table)

Part #	Description
9050M	26" Equalizer Slide (25½" opening)
9051M	38" Equalizer Slide (37" opening)
9052M	50" Equalizer Slide (49" opening)
9053M	26" Equalizer Slide (51" opening)
9054M	40" Equalizer Slide (79" opening)

Table Slides (4 Leg Table)

Part #	Description
9055M	26" Table Slide (26" opening)
9056M	38" Table Slide (38" opening)
9057M	48" Table Slide (51" opening)
9058M	20" Table Slide (50" opening)
9059M	30" Table Slide (75" opening)
9060M	40" Table Slide (100" opening)





Your **NEW** Source for Chair Kits!

Osborne wood chair kits are a perfect and functional accent for your home. These ready-to-assemble chair kits will delightfully complement your dining, living, or office space. Solid wood chair kits are a sturdy and sustainable option, adding value and beauty to your home. Kits are also unfinished, offering a great painting or staining surface and arrive sanded and ready to finish after assembly.



Paramount Dining Chair Kit 381/4" x 201/2" x 191/4"



55002
Heritage Dining
Chair Kit
37½" x 19" x 18¾"



55003 Colonial Dining Chair Kit 39" x 22" x 17½"



Heritage Bar Stool Kit 40" x 18" x 18"

<u>ining</u> Table Legs



ining Table Legs



offee and End Table Legs

Cabriole

Leg	н	W	Top Square Height	Part #
End	21	23/4	57/8	1290
Coffee	18	3½	5½	1390
Dining	29	3½	6	1190

Colonial

Leg	н	W	Top Square Height	Part #
End	21	21/2	51/4	1201
Elia	21	23/4	51/4	1211
	18	21/2	41/4	1301
Coffee	18	23/4	41/4	1311
	18	3½	41/4	1321
Dining	29	2½	71/8	1001

English Country

Leg	н	W	Top Square Height	Part #
	21	21/2	53/8	1210
End	21	23/4	53/8	1220
	21	3½	53/8	1230
	18	23/4	51/4	1320
Coffee	18	3½	51/8	1302
	18	5	5	1330
Dining	29	3½	63/8	1014

Farm

Leg	н	w	Top Square Height	Part #
End	21	21/2	51/8	1240
Ella	21	23/4	51/8	1250
	18	21/2	4	1340
Coffee	18	3½	37/8	1360
	18	5	6	1370
Dining	29	3	5	1020

Heritage

Log	я Н	H W	Square	Part #	
Leg	- 1	VV	Тор	Bottom	Pail#
	21	21/2	4	13/4	1215
End	21	23/4	4	13/4	1225
	21	3½	4	13/4	1235
	18	21/2	4	2	1316
Coffee	18	23/4	4	2	1326
	18	3½	4	2	1336
Dining	29	2½	5	17/8	1113

Old World

Leg	н	w	Top Square Height	Part #
End	21	23/4	4	1212
Ella	21	3	4	1222
Coffee	18	23/4	41/8	1312
Collee	18	3½	41/8	1322
Dining	29	3½	5¾	1122



offee and End Table Legs

Portsmouth

Leg	н	w	Top Square Height	Part #
	21	21/2	4½	1204
End	21	23/4	4½	1214
	21	3	4½	1224
	18	23/4	4	1304
Coffee	18	3	4	1314
	18	3½	4	1324
Dining	29	4	6¾	1114

Tapered

Leg	н	W	Top Square Height	Part #
End	21	23/4	5	1280
End	21	3½	5	1287
Coffee	18	23/4	5	1380
Collee	18	3½	5	1387
Dining	29	23/4	5½	1080

Tapered Mission

Leg	н	w	Top Square Height	Part #		
End	21	3	5	1219		
Coffee	18	5	41/4	1319		
Dining	29	3½	6½	1119		

Top Square Recessed on Two Adjacent Sides

Steel Hairpin Leg

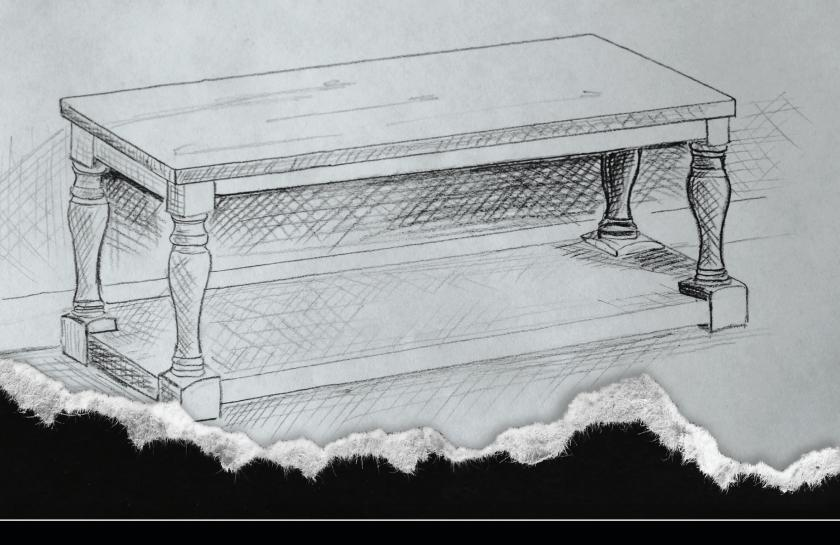
Hairpin legs are the perfect addition to the contemporary home. Whether your style is industrial, rustic, contemporary, or Mid-Century modern, the hairpin style is a flawless fit for your next project. At 18" high, this hairpin coffee table leg will support your design with style!

Impress your friends and family with your sense of style when you choose the hairpin legs for your next project. Featuring pre-drilled holes on the top of the legs, these components are both stylish and easy to assemble. With unlimited possibilities, hairpin legs are sure to be an instant classic!

Hairpin legs are made of steel and are handcrafted in the USA. Steel is coated to prevent any rust formation, and to give your hairpin

leg a raw, authentic look and feel. Imagine a set of hairpin legs supporting your coffee table, dresser, or furniture design. Choose a flat black finish to complement or contrast your design. No matter the finish you choose, hairpin legs are the perfect addition to the modern home.


Leg	н	w	Part #
Dining	29	4	11003
Coffee	18	4	13003




Coffee Table Legs Make the Perfect Bench Legs!




Tinials, Pulls and Knobs








anity Legs







What's New

Fusion Feet - Page 59

()ueen Anne Feet



quare Feet








4912 Durham Metal Scroll Foot Du Pont Vanity Leg $4\frac{1}{2} \times 3$



4913* 5 x 2³/₄



4915* 4" Madison Vanity Foot 4 x 4



4917* Sphere Vanity Foot 4 x 4

Pound Feet

Apple Bun

2 %	Н	W	Part #
	4	31/4	4002*
2	4½	3¾	4202

Non Fluted Bun

4	Н	W	Part #
(60	4	6	4260*
4	4½	6	4265

Fluted Bun

4	Н	W	Part #
	4	6	4270
4	4½	6	4275*

English Country Bun

23/8	Н	W	Part #
	4	31/4	4045*
11/4	4½	31/4	4040

Brunswick Bun

21/2	Н	W	Part #
	4	27/8	4095*
15/8	4½	21/8	4097

FOR ALL PRODUCT PRICING VISIT

WWW.OSBORNEWOOD.COM

Round Bun

21/4	Н	W	Part #
	4	47⁄8	4055*
21/4	4½	47⁄8	4050

Egg Bun

2	Н	W	Part #
A CONTRACTOR	4	3¾	4125*
	4½	3¾	4120

Bridle Bun

21/4	Н	W	Part #
	4	37⁄8	4070
	4½	37⁄8	4075*

Club Bun

3	Н	W	Part #
6 MARIO	4	47⁄8	4220*
23/4	4½	47⁄8	4215

^{*}Part Number Pictured

Cound Feet





4173
Apple Industrial Round Bun Foot 6 x 2 ⁵/16 - (Brushed Copper)



Wheeler Tapered Bun Foot 6 x 1³/₄ - (Brushed Copper)



6153 Contemporary Fusion Foot 10 x 3 - (see pg 7 for finishes)



6154Contemporary Fusion Foot 10 x 4 - (see pg 7 for finishes)

gee Feet



Mission Style Feet

